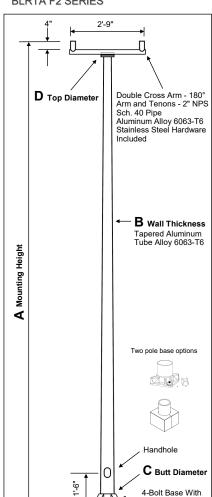
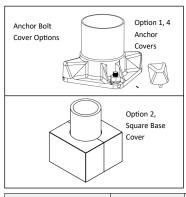
# LED READY

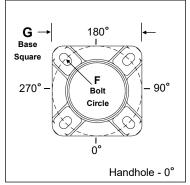
# ROUND TAPERED ALUMINUM POLES

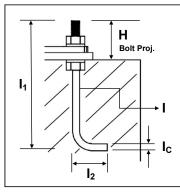
BRIGHTLOTS

TWO LED FIXTURES 180 **BLRTA F2 SERIES** 









C Butt Sq.	D Top Sq.	F Bolt Cir. Dia.	G Base Sq.	H Bolt Proj.	l Bolt Size
6	4.5	9 - 10	9.75	2.75	1 x 36 x 4
7	4.5	10 - 11	10.5	2.75	1 x 36 x 4
8	4.5 & 6	11 - 12	11.25	2.75	1 x 36 x 4
10	6	14 - 15	14	3.25	1 x 48 x 4

A MGT.	B WALL	C BUTT	TOTAL LUM.	MAXIMUM EPA					
HGT.	GAUGE	SQ.	WEIGHT	90	100	110	120	130	PART NO.
20	0.188"	6	60	7.2	5.4	5.0	4.0	3.2	LBRTAF-6201884B2**
25	0.188"	7	60	7.4	5.4	5.0	4.0	3.2	LBRTAF-7251884B2**
30	0.188"	8	60	7.4	5.6	5.0	4.0	3.2	LBRTAF-8301884B2**
35	0.188"	10	95	10.4	8.0	7.4	6.0	4.8	LBRTAF-10351884B2**

#### Pole Shaft

Shaft and arm is constructed of seamless extruded tube of 6063 Aluminum Alloy per ASTM B221. The shaft assembly is full-length heat treated after base is welded to produce a T6 temper. Powder coating material is thermosetting polyester powder. A minimum coating thickness of 2.0 mils is maintained for aluminium. Application of powder is electrostatically applied by a closed loop automated powder coating system.

### **Finish Options**

BM = Dark Bronze Powder Coat, BA = Black Powder Coat, BH = White Powder Coat, BV = Dark Green Powder Coat, GC = Gray Powder Coat

#### 4-Bolt Cast Aluminum Base Plate

Satin Aluminum or Powder Coated Finish per Customer Specification

**Bolt Covers** 

4-Bolt Cast Aluminum Base Flange of Alloy 356-T6 with Aluminum Bolt Covers (Alloy 356-F) and Stainless Steel Hex Head Attaching Screws.

## **Hardware Kits**

Include four (4)L-shaped Steel Anchor Bolts conforming to AASHTO M314-90 Grade 55. Ten Inches (10°) of threaded end will be galvanized per ASTM A153. Kits will contain four (4) Hex Nuts, four (4) Lock Washers, and four(4) Flat Washers (all components Galvanized Steel). A bolt circle template will be provided.

## **Fixture Mounting options**

Designed for 2 LED fixtures with slip fitters

